

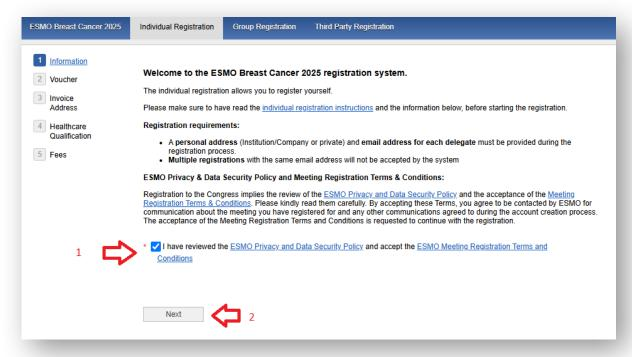
Voucher redemption instructions

How to use the voucher code in the individual registration system

- Login <u>here</u> and enter:
 - Username: the email address associated with your ESMO Account. If forgotten please contact groups@esmo.org
 - Password: the personal password you set. If forgotten please reset from here
- 2 Choose "Register yourself"



Tick the box to accept the terms and conditions and click "Next":



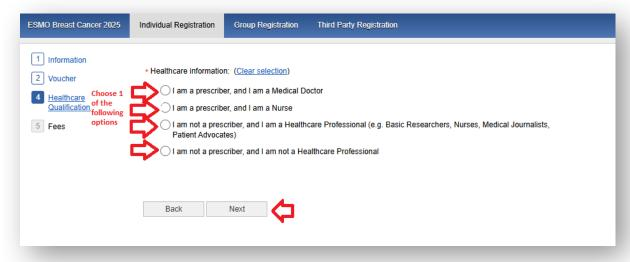
Insert your voucher code in the open text field and click "Next":

ESMO Breast Cancer 2025	Individual Registration	Group Registration	Third Party Registration
1 Information	If you have been provided with a voucher for registration, please insert it below. If not, proceed by clicking next. Please note that the Industry sponsor will receive confirmation of voucher code redemption. Voucher Code		
2 <u>Voucher</u>			
3 Invoice Address			
4 Healthcare Qualification			
5 Fees	Back	Next	2

5 You will see the logo of the sponsor displayed, click "Next":

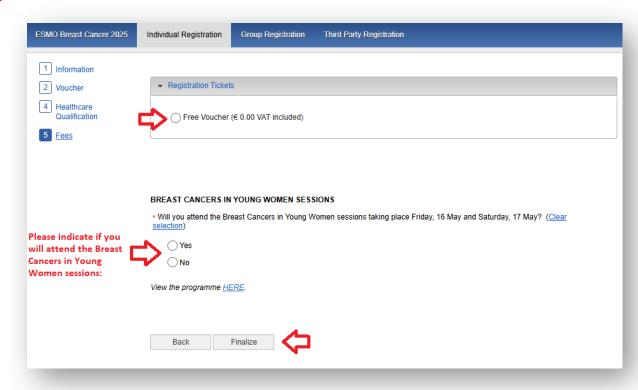


6 Select your **prescriber status** and click "**Next**":



7

Select "Free voucher" and click "Finalize" to complete your registration:



Please contact groups@esmo.org for support

